


Cursive Writing Worksheets: Letter A



Frace an	nd write the	e letters:				
\mathcal{A}						
${\mathcal I}$						
Z						
l					 	
w	nt			<u></u>	 	
11	rt		//			



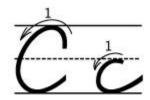
Cursive Writing Worksheets: Letter B



race and	d write the	e letters:				
3					 	
3					 	
) (ananananan Manana		//k	
<u> </u>						
lic	rb	y			 	
R	0.71			/	 	



Cursive Writing Worksheets: Letter C



Tra	ice a	nd w	rite	the l	ettei	rs:												
6	7						<u> </u>				~~~~~~~~~~~~~~~~~~~~~~~~~~~~~~~~~~~~~~	 						
6			<u></u>		~			 		********		 	•••••••	********	***************************************			
C		in the second se	·•••••• ·••••••						e germann Seithean							······································		
C		<u> </u>			~~~~~~ ? ~~~~~~			 •••••••••••••••••••••••••••••••••••••••				 						
7	_	W	t									 			•••••••			
																	************	****




Cursive Writing Worksheets: Letter D



Trace and	d write the	e letters	S:					
D								
D					 	 		
d								
L					 	 		
do	g				 	 		
do	w	m		#			***************************************	




Cursive Writing Worksheets: Letter E



Trac	ce and	l write	the lett	ers:						
3										
3					 		 	***************************************		
e										
e			**************************************		 		 			
L	g	g				***************************************	 		~~~~~	
L	\mathcal{L}_{l}	f		San San	 ***************************************		 		•••••••••••••••••••••••••••••••••••••••	•••••••••••••••••




Cursive Writing Worksheets: Letter F








Cursive Writing Worksheets: Letter G






Cursive Writing Worksheets: Letter H



Trace a	and write	the lette	rs:					
W								
\mathcal{U}				 		 		
h								
h				 	***************************************	 		
h	OT	ne	• • • • • • • • • • • • • • • • • • •			 •••••••••••••••••••••••••••••••••••••••		
he	vn	\bar{\bar{\chi}}				 ***************************************	***************************************	***************************************




Cursive Writing Worksheets: Letter I








Cursive Writing Worksheets: Letter J








Cursive Writing Worksheets: Letter K



Trace a	and write	the lette	ers:				
\mathcal{K}							
\mathcal{K}				 	 	 	
k						 	
k				 	 	 	
k	ite				 	 •••••••••••••••••••••••••••••••••••••••	
k	iti	ten	n				



Cursive Writing Worksheets: Letter L



Trace	e and w	rite the	letters:					
Z	<u> </u>						, • % • % • % • % • % • % • % • % • % •	
J	<i>D</i>				 ***************************************		 	
l				······································				
l				 	 		 	
X	00	k					 	
7	7	$\gamma \gamma_1$	Λ	······································	//*) 		



Cursive Writing Worksheets: Letter M



Trace and v	write the letter	rs:		
\mathcal{M}				
\mathcal{M}			 	
m				
m			 	***************************************
m	om			 ***************************************
\mathcal{M}	ess			




Cursive Writing Worksheets: Letter N



Trace and	d write the	letters:			
\mathcal{H}					
\mathcal{R}			 	 	
n					
n			 	 	 ***************************************
M	in	<u> </u>	***	 	
\sim	ice				




Cursive Writing Worksheets: Letter O



Trace	and w	rite the	e letters:					
0								
0	<u> </u>			 	***************************************	 	 	
<u>o</u>								
Q			**************************************	 		 	 	
10	m	e				 •••••••••••••••••••••••••••••••••••••••	 	
	ro	VI	rge					



Cursive Writing Worksheets: Letter P



Trace	and write	e the lette	ers:					
P								
P				 	***************************************		 	
P								
P				 			 	
P	01	ry				······································	 	




Cursive Writing Worksheets: Letter Q






Cursive Writing Worksheets: Letter R



Trace	e and	write t	he let	ters:						
R)						<u></u>	**************************************		<u></u>
K	<u> </u>				 	 		***************************************	 	
と			······································							
r				***************************************	 	 			 •••••••••••••••••••••••••••••••••••••••	
ハ	U	M					•••••••••••••••••••••••••••••••••••••••		 	
ハ	ec	Ł	******		*****************	 ************	*****	*****************	 **********	**********




Cursive Writing Worksheets: Letter S



		()) ((
<u> </u>	• (• • • • • • • • • • • • • • • • • •				we attribute the same of the s	
L	wi still a still			 		
u	m			 	***************************************	***************************************



Cursive Writing Worksheets: Letter T





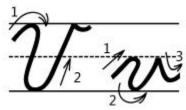
Cursive Writing Worksheets: Letter U



Trace a	nd write the	letters:			
\mathcal{U}					
\mathcal{U}			 	 	
W					
U			 	 	
щ	ρ				
W	md		71.20.0		 ***************************************




Cursive Writing Worksheets: Letter V






Cursive Writing Worksheets: Letter W



Trace and	d write the letter	s:			
\mathcal{U}					
\mathcal{U}		·····	 	 	
w					
w					***************************************
w	hy			 	
	hite			***************************************	



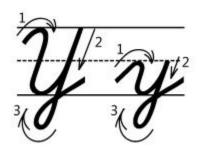
Cursive Writing Worksheets: Letter X



χ						
χ			 	 	 	
X				,,,,,,,,,,,,,,,,,,,,,,,,,,,,,,,,,,,,,,		
X					***************************************	
Xe	mo	m		······································	 ***************************************	***
Xe	ro	X			 ***************************************	



Cursive Writing Worksheets: Letter Y







Cursive Writing Worksheets: Letter Z

